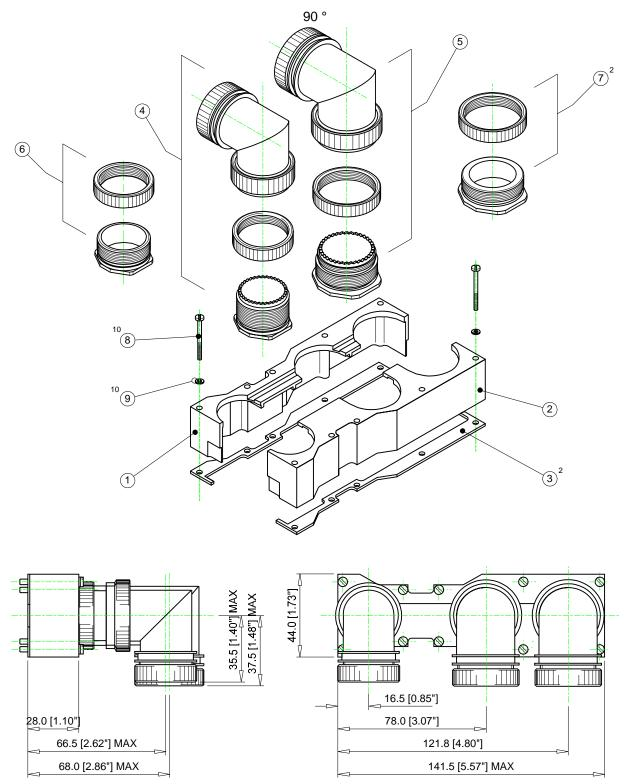
REV: DATE: Aug 21, 2008



© 2008Tyco Electronics. All rights reserved.



DATE:

APR 08

Raychem

Wire and Harnessing Products 300 Constitution Drive Menlo Park, CA 94025, USA

UNLESS OTHERWISE SPECIFIED DIMENSIONS ARE IN MILLIMETERS. INCH DIMENSIONS ARE SHOWN IN BRACKETS

DRAWN:

Tyco Electronics reserves the right to amend this drawing at any time. Users should evaluate the suitability of the product for their application.

DCR#

ECO-08-019355

HEXASHIELD ADAPTOR FOR ARINC 600 CONNECTOR – SIZE 2 – SHELL CAVITIES A, B AND C PLAIN CLAMPING NUT

DOCUMENT NO.

HEXA6-AY-90-02-AYY-1-YY

FILE: SCALE: SHEET: 87008/A6-90-2-1 NONE 1 OF 5

CAGE CODE:

06090

REV:	DATE:				
Α	Aug 21, 2008				

KIT DESCRIPTION

ITEM	QTY	DESCRIPTION	MATERIAL
1	1	LEFT SIDE SUPPORT	ALUMINIUM ALLOY
2	1	RIGHT SIDE SUPPORT	ALUMINIUM ALLOY
3	2	RETENTION BAR	ALUMINIUM ALLOY
4	1	BODY ASSEMBLY - A7	
		BODY – A7	ALUMINIUM ALLOY
		HOLDING NUT – A7	ALUMINIUM ALLOY
		HEX40-AY-90-19-AY-1	ALUMINIUM ALLOY
5	1 or 2	BODY ASSEMBLY - A9	
		BODY – A9	ALUMINIUM ALLOY
		HOLDING NUT – A9	ALUMINIUM ALLOY
		HEX40-AY-90-21-AY-1	ALUMINIUM ALLOY
6	1	CAVITY C PLUG ASSEMBLY *	
		PLUG	ALUMINIUM ALLOY
		HOLDING NUT – A7	ALUMINIUM ALLOY
7	1 or 2	CAVITY A/B PLUG ASSEMBLY *	
		PLUG	ALUMINIUM ALLOY
		HOLDING NUT – A9	ALUMINIUM ALLOY
8	10	PAN HEAD SCREW - 4-40 UNC x 1.25" LONG	STAINLESS STEEL - PASSIVATED
9	10	SPRING WASHER	STAINLESS STEEL - PASSIVATED

^{*} SEE NOTES

ORDER INFORMATION - BASIC ASSEMBLIES (NO CAVITY PLUGS)

						Sh	ell Cavity		=.			
Ferrule/			Α				В				С	
Backnut/ Drilled Star	_	rule intity	Drilled Star	Cavity Plug	Fer Quai	rule ntity	Drilled Star	Cavity Plug	Fer Qua	rule ntity	Drilled Star	Cavity Plug
	Std	Opt			Std	Opt			Std	Opt		
A25-1	9		×	×	9		×	×	7		×	×
A25-1-DS(A/B/C)	9		✓	×	9		✓	×	7		✓	×
A27-1		11	×	×	9		×	×	7		×	×
A27-1-DS		11	×	×	9		✓	×	7		✓	×
A28-1		11	×	×	9		×	×	8		×	×
A28-1-DS		11	×	×	9		✓	×	8		×	×
A29-1		11	×	×		11	×	×	7		×	×
A29-1-DS		11	×	×		11	×	×	7		✓	×
A30-1		11	×	×		11	×	×	8		×	×

© 2008Tyco Electronics. All rights reserved.

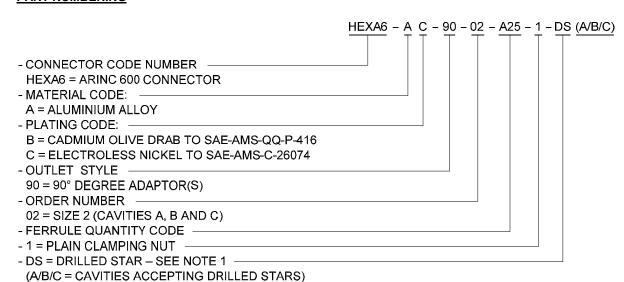
₹ Тусо	Electronic	Raychem Wire and Harnes 300 Constitution Drive Menlo Park, CA 9402	HEXASHIELD ADAPTOR FOR ARINC 600 CONNECTOR – SIZE 2 – SHELL CAVITIES A, B AND C PLAIN CLAMPING NUT				
UNLESS OTHERWIS DIMENSIONS ARE IN INCH DIMENSIONS A BRACKETS	MILLIMETERS.	Tyco Electronics reserves the any time. Users should evalu product for their application.	right to amend this drawing at ate the suitability of the	DOCUMENT NO. HEXA6-AY	-90-02-AYY	-1-YY	
DRAWN: IRT	DATE: APR 08	CAGE CODE: 06090	DCR # ECO-08-019355	FILE: 87008/A6-90-2-1	SCALE: NONE	SHEET: 2 OF 5	

REV:	DATE:
Α	Aug 21, 2008

ORDER INFORMATION - ASSEMBLY WITH CAVITY PLUG(S)

,		Shell Cavity											
Ferrule/	Α				В					С			
Backnut/ Drilled Star	_	rule antity	Drilled Star	Cavity Plug	Fer Quai	rule ntity	Drilled Star	Cavity Plug	Fer Quai	rule ntity	Drilled Star	Cavity Plug	
	Std	Opt			Std	Opt			Std	Opt			
A7-1				✓				✓	7		×	×	
A7-1-DS(C)				✓				✓	7		✓	×	
A8-1				✓				✓		8	×	×	
A9-1	9		×	×				✓				✓	
A9-1-DS(A)	9		✓	×				✓				✓	
A11-1		11	×	×				✓				✓	
A16-1	9		×	×				✓	7		×	×	
A16-1-DS(AC)	9		✓	×				✓	7		✓	×	
A17-1	9		×	×				✓		8	×	×	
A17-1-DS(A)	9		✓	×				✓		8	×	×	
A18(9/9)-1	9		×	×	9		×	×				✓	
A18-1-DS(AB)	9		✓	×	9		✓	×				✓	
A18(11/7)-1		11	×	×				✓	7		×	×	
A18-1-DS(AC)		11	×	×				✓	7		✓	×	
A19-1		11	×	×				✓		8	×	×	
A20-1		11	×	×	9		×	×				✓	
A20-1-DS(B)		11	×	×	9		✓	×				✓	
A22		11	×	×		11	×	×				✓	

PART NUMBERING



© 2008Tyco Electronics. All rights reserved.

₹ Tyco	Electronic	Raychem Wire and Harnes 300 Constitution Drive Menlo Park, CA 9402	HEXASHIELD ADAPTOR FOR ARINC 600 CONNECTOR – SIZE 2 – SHELL CAVITIES A, B AND C PLAIN CLAMPING NUT				
UNLESS OTHERWISE SPECIFIED DIMENSIONS ARE IN MILLIMETERS. INCH DIMENSIONS ARE SHOWN IN BRACKETS Tyco Electronics reserves the right to amend this drawi any time. Users should evaluate the suitability of the product for their application.				DOCUMENT NO. HEXA6-AY	-90-02-AYY	′-1-YY	
DRAWN: IRT	DATE: APR 08	CAGE CODE: 06090	DCR # ECO-08-019355	FILE: 87008/A6-90-2-1	SCALE: NONE	SHEET: 3 OF 5	

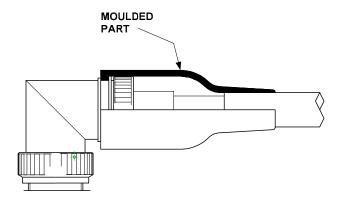
REV:	DATE:
Α	Aug 21, 2008

APPLICATION

- The adaptor is designed to be mounted on the following connectors:

ARINC 600 SIZE 2 Manufactured by AMP, ITT Cannon and Radiall.

- It is qualified to the Raychem specification RB-110.
- The adaptor is principally designed for open wire bundle installation but can accept Raychem heat shrink moulded parts over a jacketed cable where strain relief is required see illustration.



- Use in conjunction with the ferrules HET-A-0XX, which are purchased separately. Refer to HET-A-0XX S.C.D. for relevant selection details.

INSTALLATION

- -See Installation Procedure RPIP-696-01 for assembly
- -See Installation Procedure RPIP-696-00 for shield termination.

PACKAGING

- All components are supplied in a plastic bag and all bags are packaged in a box.

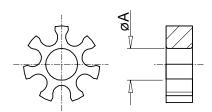
NOTES!

1. The Drilled Star option referred to in the Ordering Information and illustrated below, allows unshielded wires to pass through the assembly. When -DS is ordered, **all** stars that allow this modification will be supplied. This option is **not** available with the Stars that hold 8 and 11 ferrules.

© 2008Tyco Electronics. All rights reserved.

₹ Tyco	Electronic	Raychem Wire and Harnes 300 Constitution Drive Menlo Park, CA 9402	HEXASHIELD ADAPTOR FOR ARINC 600 CONNECTOR – SIZE 2 – SHELL CAVITIES A, B AND C PLAIN CLAMPING NUT				
DIMENSIONS ARE IN	UNLESS OTHERWISE SPECIFIED DIMENSIONS ARE IN MILLIMETERS. INCH DIMENSIONS ARE SHOWN IN BRACKETS Tyco Electronics reserves the right to amend this drawing at any time. Users should evaluate the suitability of the product for their application.				-90-02-AYY	-1-YY	
DRAWN: IRT	DATE: APR 08	CAGE CODE: 06090	DCR # ECO-08-019355	FILE: 87008/A6-90-2-1	SCALE: NONE	SHEET: 4 OF 5	

REV:	DATE:
Α	Aug 21, 2008

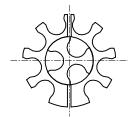


FERRULE QTY	A7	A9	
ØA MAX	9.0	12.0	
	[0.35"]	[0.47"]	

2. Where the ferrule quantities required are standard, the Stars on Body Assemblies items 4 and 5 - are also standard. If the optional quantity is selected then 2 Stars from Body Assembly 5 will be supplied - one "split" and the other one standard. See illustration.

EXAMPLE: FERRULE QUANTITY CODE -A11

-A11 = -A8 SPLIT STAR + -A3 STANDARD STAR



- 3. The Cavity Plug Assemblies will be supplied in place of Body Assemblies according to the Ferrule Quantity Code ordered. Items 7 can be positioned at either Cavity A or B.
- Assembly is to be permanently marked with Code Identity Number and Part Number. (e.g. 06090 HEXA6-AB-90-02-A25-1)

© 2008Tyco Electronics. All rights reserved.



Raychem

Wire and Harnessing Products 300 Constitution Drive Menlo Park, CA 94025, USA

DOCUMENT NO.

Tyco Electronics reserves the right to amend this drawing at any time. Users should evaluate the suitability of the product for their application.

HEXA6-AY-90-02-AYY-1-YY

HEXASHIELD ADAPTOR FOR

ARINC 600 CONNECTOR - SIZE 2 -

SHELL CAVITIES A, B AND C

PLAIN CLAMPING NUT

UNLESS OTHERWISE SPECIFIED DIMENSIONS ARE IN MILLIMETERS. INCH DIMENSIONS ARE SHOWN IN BRACKETS

DRAWN: DATE:

CAGE CODE: 06090

DCR # ECO-08-019355 FILE: 87008/A6-90-2-1

SCALE: SHEET: NONE 5 OF 5

APR 08